# Chain Photoreduction of CCl<sub>3</sub>F in TiO<sub>2</sub> Suspensions: Enhancement Induced by O<sub>2</sub>

Kurt Winkelmann,\*,† Robert L. Calhoun,‡ and German Mills\*,‡

Department of Chemistry, Florida Institute of Technology, Melbourne, Florida 32901, and Department of Chemistry, Auburn University, Auburn, Alabama 36849

Received: July 31, 2006; In Final Form: October 18, 2006

Trichlorofluoromethane (CFC 11) was photoreduced in aqueous suspensions of TiO<sub>2</sub> particles containing  $HCO_2^-$  ions and air. Dissolved O<sub>2</sub> inhibited the reaction during an induction period that preceded the rapid formation of chloride ions. Reaction rates were higher in systems containing O<sub>2</sub> as compared to analogous reactions that occurred in anaerobic suspensions. High photonic efficiencies of Cl<sup>-</sup> formation ( $\geq$ 15) were achieved using suspensions with pH  $\geq$  5. As was the case for studies with air-free suspensions, reactions are best described using a photoinitiated chain mechanism that produced CHCl<sub>2</sub>F and Cl<sup>-</sup> during the propagation steps. The enhanced yields obtained in the presence of air are attributed to the removal by O<sub>2</sub> of electrons trapped in the oxide, which are converted first into H<sub>2</sub>O<sub>2</sub> and then into reducing radicals that participate in the chain process. Enhanced yields of Freon photoreduction were also observed during illumination of airfree suspensions containing hydrogen peroxide, which were interpreted using a similar mechanism.

## Introduction

Photolysis of semiconductor particles dispersed in liquids is a simple way to initiate chemical reactions of inorganic and organic chemicals dissolved in the fluid phase.<sup>1-3</sup> Exposure of particulate semiconductors to light results in formation of charge carriers consisting of conduction band electrons  $(e_{cb}^{-})$  and valence band holes  $(h_{vb}^{+})$  able to induce redox transformations. A popular research area involving semiconductor photochemistry employs aqueous suspensions of TiO<sub>2</sub> powder to achieve oxidative dehalogenations of organic compounds that pollute the terrestrial and atmospheric environments.<sup>2,3</sup> Generation of charge carriers in TiO<sub>2</sub> is followed by formation of free radicals on or next to the oxide surface.<sup>4</sup> The oxidative decay of the pollutants is a consequence of their reactions with the photogenerated radicals. A general limitation of photoprocesses based on semiconductor particles is that the light-produced free radicals usually participate in side reactions, which limit the efficiency of the desirable transformations. Exceptions are cases in which the free radicals have been employed to initiate chain reactions.<sup>5</sup>

Another obvious drawback of semiconductor-induced oxidations is that such reactions are ineffectual for fully halogenated compounds because the C atoms present in such compounds are already in their highest oxidation state. However, earlier radiation chemical investigations have demonstrated that chain reductive dehalogenations occur when fully halogenated hydrocarbons react with strongly reducing radicals.<sup>6</sup> Recent studies have shown that a similar strategy can be employed to achieve efficient reductive dehalogenations of chlorofluorocarbons (CFCs) via illumination of TiO<sub>2</sub> suspensions. The CFCs are a very important class of pollutants banned by the Montreal Protocol, of which CCl<sub>3</sub>F has made the largest contribution to the stratospheric ozone depletion.<sup>7</sup> Illumination of air-free TiO<sub>2</sub> suspensions containing formate ions and CCl<sub>3</sub>F resulted in the reduction of the halocarbon through a free-radical chain mechanism with CHCl<sub>2</sub>F as the only halogenated product and quantum efficiencies larger than 5.<sup>8</sup> This method of selective dehalogenations of CFCs through chain photoreactions initiated by TiO<sub>2</sub> particles was originally demonstrated using CCl<sub>2</sub>FCF<sub>2</sub>-Cl and CCl<sub>3</sub>CF<sub>3</sub> (CFC 113 and CFC 113a).<sup>9</sup> CCl<sub>4</sub> also undergoes fast dechlorination upon illumination of TiO<sub>2</sub> suspensions at high pH through processes believed to involve chain reactions.<sup>10</sup>

The presence of high HCO<sub>2</sub><sup>-</sup> concentrations enabled these ions to react fast with valence band holes or with OH• radicals formed during oxidation of H<sub>2</sub>O, interfering with the recombination of  $e_{cb}^{-}$  with  $h_{vb}^{+}/OH^{\bullet,11}$  Formate ions were employed as scavengers of  $h_{vb}{}^+\!/OH^\bullet$  because the reaction of  $HCO_2{}^-$  with these oxidizers yields 'CO2<sup>-</sup> radicals.<sup>12</sup> These species are strongly reducing radicals,<sup>13</sup> able to induce reductive dehalogenations of CFCs.14 Reduction of chlorofluorocarbons can form their hydrogen-substituted analogues (HCFCs), which currently serve as replacements for CFCs in many industrial processes.<sup>15</sup> Development of an efficient and cost-effective method for the conversion of CFCs to HCFCs could speed the process of replacing chlorofluorocarbons that have yet to be destroyed or that are being recycled and reused. This would decrease the overall amount of CFCs being accidentally released into the atmosphere through spills and leaks.

Data are presented here showing that the CCl<sub>3</sub>F reduction induced by photolysis of TiO<sub>2</sub> suspensions is enhanced in an oxygenated environment. Interference by oxygen molecules is a characteristic of chain reactions involving reducing free radicals,<sup>16</sup> but in certain systems O<sub>2</sub> has been found to enhance the rate of these processes.<sup>10a,17</sup> Oxygen is frequently used as a scavenger of  $e_{cb}^-$  from the TiO<sub>2</sub> surface to diminish charge carrier recombination and to promote oxidations involving  $h_{vb}^+/$ OH<sup>•</sup>.<sup>2,3</sup> In addition, oxidation of •CO<sub>2</sub><sup>-</sup> by O<sub>2</sub> in solution is diffusion-controlled.<sup>18</sup> Given that the reduction of CCl<sub>3</sub>F is initiated by •CO<sub>2</sub><sup>-</sup> and by  $e_{cb}^-$  in oxygen-free suspensions,<sup>8</sup> inhibition of the chain reaction by O<sub>2</sub> was expected. However, efficiencies of CCl<sub>3</sub>F reduction greater than those observed in air-free systems were measured after an induction period in irradiated TiO<sub>2</sub> suspensions containing O<sub>2</sub>. Additional reaction

<sup>\*</sup> Authors to whom correspondence should be addressed. E-mail: kwinkel@fit.edu (K.W.); millsge@auburn.edu (G.M.).

<sup>&</sup>lt;sup>†</sup> Florida Institute of Technology.

<sup>&</sup>lt;sup>‡</sup> Auburn University.

steps are proposed to explain the faster reaction rate caused by dissolved oxygen.

#### **Experimental Methods**

Unless otherwise noted, all chemicals were reagent grade and were used as received from Fisher or Aldrich. Aqueous solutions contained water that was deionized by a Milli-Q-Plus system (Millipore,  $\rho \ge 18.2 \text{ M}\Omega$ ). Occasionally, results were verified using HPLC grade water. Aqueous suspensions contained TiO<sub>2</sub> particles (Degussa P-25, 30-nm average diameter) in 110.0 mL of formic acid/sodium formate buffer. Throughout this study, the buffer concentration is given in terms of  $[HCO_2^-]$  + [HCO<sub>2</sub>H]. Several blank experiments were performed using silicon dioxide powder (Degussa Aerosil 380, 7-nm average particle diameter) instead of TiO<sub>2</sub>. Suspensions containing H<sub>2</sub>O<sub>2</sub> were prepared using a fresh, stabilizer-free, 30% (v/v) H<sub>2</sub>O<sub>2</sub> stock solution. Air-free systems were prepared by bubbling the buffered TiO<sub>2</sub> suspension with Ar for 30 min under continuous stirring within a photochemical reactor vessel sealed with rubber septa. Liquid CCl<sub>3</sub>F was degassed via three freeze-pump-thaw cycles prior to injection into the sealed photoreactor using a gastight syringe. Suspensions were purged with Ar prior to addition of CCl<sub>3</sub>F to avoid excessive vaporization of the CFC (bp = 23.7 °C). For experiments with systems that were initially air-saturated, neither the aqueous TiO<sub>2</sub> suspension nor the CFC liquid was degassed, but the illuminations were performed after sealing the photoreactor. All suspensions contained two liquid phases because of the low solubility of CCl<sub>3</sub>F in water (8.1  $\times$  $10^{-3}$  M or 82  $\mu$ L in a 110.0 mL suspension).<sup>19</sup> Stirring created numerous small droplets of CFC liquid distributed throughout the aqueous phase.

To determine the effects of O<sub>2</sub> during the photochemical reaction, known volumes of oxygen gas (99.99% purity) were injected into suspensions degassed with Ar. This procedure yielded suspensions containing O2 equilibrated between the suspension and the 60 mL of photoreactor headspace. Since the solubility of oxygen in a formic acid/formate buffer solution is not known, the amount of  $O_2$  in the system is expressed here as the moles of gas added to the photoreactor. For air-saturated buffer solutions the amount of  $O_2$  in the photoreactor was estimated to be between  $5.2-5.5 \times 10^{-4}$  mol. The upper limit corresponds to the amount of oxygen from air (21% by volume) present in the headspace plus the number of moles of gas that would dissolve in 110.0 mL of pure water.<sup>20</sup> However, as is typical for electrolyte solutions,<sup>20</sup>  $[O_2]$  decreases when the ionic strength increases. The lower limit results from assuming that the headspace contained most of the oxygen molecules, with a negligible amount of O<sub>2</sub> dissolved in the buffer. This calculation treated O<sub>2</sub> as an ideal gas at 23 °C. Because of the small CCl<sub>3</sub>F volume used in these experiments, the amount of O2 dissolved in the CFC liquid was not significant for this calculation.

Experimental procedures and equipment utilized in this study have been described elsewhere.<sup>8,9</sup> Briefly, a double-walled borosilicate glass vessel with an internal volume of 170 mL was employed as a photoreactor. *Caution should be taken when performing similar experiments because sealed photoreactors shattered on several occasions due to a buildup of pressure within the vessel during irradiation.* After degassing (if needed), the mixtures were stirred for at least 15 min at 320 rpm using a Thermix 120 MR magnetic stirring plate prior to illumination. The resulting kinetic data were independent of the length of this equilibration period beyond 15 min. Concentrations of Cl<sup>-</sup> and F<sup>-</sup> were determined in situ using ion selective electrodes (ISE) under continuous irradiation and stirring. The ISE were calibrated in the dark prior to each experiment under conditions duplicating those of the photolysis experiments. Because only one electrode could be used during a given experiment, chloride and fluoride concentrations were determined via separate kinetic runs. Most experiments were performed at least twice; deviations of up to 30% were noted periodically.

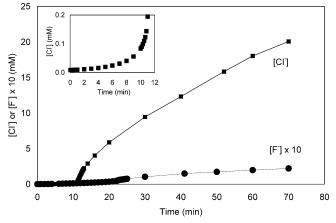
Light from a PTI 1010 S system with a 150 W Xe arc lamp was filtered using a 10-cm water filter and an IR absorbing filter to remove infrared radiation. Photons with wavelengths between 320 and 385 nm (maximum transmittance at 360 nm) were selected by a Kopp GS-7-60 filter and were focused on the flat, lateral window (38 mm  $\times$  51 mm) of the photoreactor. Variations in light intensity  $(I_0)$  were accomplished by inserting neutral density filters into the light path. Aberchrome 540 actinometry was used to measure  $I_0$  for each irradiation.<sup>21</sup> The effectiveness of the photoreduction is expressed as the photonic efficiency (P.E.), which corresponds to the reaction rate divided by the flux of incident photons.<sup>2</sup> Procedures that attempt to account for the scattering of light by the oxide particles have been suggested,<sup>22</sup> but none of these methods were used systematically since they are unable to correct the light-scattering effects induced by the Freon droplets. Given that  $I_0$  is always equal to or greater than the absorbed intensity, P.E. is a lower limit to the quantum yield of the photochemical reaction.

Previous investigations demonstrated that the maximum efficiency for a variety of photoreactions, including the reduction of Freons, is achieved using 0.50 g L<sup>-1</sup> TiO<sub>2</sub>.<sup>3,9</sup> Hence, unless otherwise stated, the suspensions contained 2.0 mL CCl<sub>3</sub>F, 110.0 mL of 0.300 M sodium formate/formic acid buffer at pH 5.9 and 0.50 g L<sup>-1</sup> TiO<sub>2</sub>. Incident light intensities for typical reactions varied between  $1.0-1.1 \times 10^{-6}$  M photons s<sup>-1</sup>. Identification of gaseous products was performed using a Varian 3700 gas chromatograph (DB5 column from J & W Science) connected to a VG 7070E mass spectrometer. GC-MS analysis of products from the photoreaction was performed on a standard TiO<sub>2</sub> suspension containing CCl<sub>3</sub>F photolyzed for 1 h using samples from the reactor headspace as well as from the aqueous and CFC liquid phases. Product identification was carried out by comparing their MS spectra with those of known halogenated compounds.

### Results

As in the case of air-free systems,<sup>8</sup> chloride and fluoride ions were generated when air-saturated, aqueous suspensions containing TiO<sub>2</sub>, formate ions, and CCl<sub>3</sub>F were exposed to light. Negligible amounts of products were detected upon photolysis of solutions free of TiO<sub>2</sub>. Irradiation of suspensions containing equivalent amounts of SiO2 powder (on the basis of total particle surface area or mass) produced less than 2% of the [Cl-] measured in analogous TiO2 suspensions. Visual analysis showed that no TiO<sub>2</sub> powder was present in the CFC liquid phase. No photoreaction was induced by ambient light and degassing suspensions with nitrogen or argon gas yielded identical kinetic results. Artificial photovoltages are induced during direct illumination of the ISE electrodes.<sup>9</sup> The high TiO<sub>2</sub> particle concentration present in the suspensions suppressed these artifacts since photolysis of CFC-free systems showed that the ISE photovoltage was <0.2% of the voltage change observed during the slowest stage (induction period) of the reaction. Although H<sup>+</sup> is produced as a byproduct of CFC photoreactions, no pH changes were detected because of the high concentration of formate buffer used in the suspensions.

Figure 1 depicts the growth of  $[Cl^-]$  and  $[F^-]$  as a function of photolysis time and demonstrates that both ions were formed



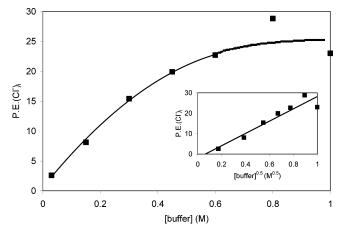
**Figure 1.** Plot of  $[Cl^-]$  (**■**) and  $[F^-]$  (× 10) (**●**) as a function of time for aerated suspensions containing 0.30 M formic acid/formate buffer, 2.0 mL CCl<sub>3</sub>F, and 0.50 g L<sup>-1</sup> TiO<sub>2</sub>, irradiated with  $I_0 = 1.0 \times 10^{-6}$  M photons s<sup>-1</sup> and pH = 5.9. Displayed in the inset is an expanded view of  $[Cl^-]$  vs time during the induction period.

simultaneously upon irradiation of air-saturated, aqueous TiO<sub>2</sub> suspensions containing formate ions and CCl<sub>3</sub>F. The transformation of CFC 11 was characterized by a slow initial reaction (the induction period); chloride ion concentrations obtained during this process are included in the inset. Efficient reduction of CFC 11 began only after completion of the initial step. The induction period typically lasted 10-20 min, although lengths as short as 8 min and as long as 25 min were occasionally noted. The duration of the induction period was hard to reproduce among duplicate measurements. The fact that [Cl<sup>-</sup>] and [F<sup>-</sup>] were determined in separate kinetic runs accounts for the different duration of the induction periods noticed in Figure 1. Factors that influenced the length of the induction period were the initial amount of O2 present in the photoreactor and incident light intensity but other experimental parameters, such as buffer pH or buffer concentration, had no affect. Air-saturated suspensions exhibited a ratio of  $r(Cl^{-})/r(F^{-})$  close to 3:1 during the first minute of illumination, where  $r(Cl^{-})$  and  $r(F^{-})$  are the rates at which chloride and fluoride are photogenerated. Such a ratio suggests that complete dehalogenation of CFC 11 took place according to

$$\operatorname{CCl}_3F + 4e^- + 4H^+ + O_2 \rightarrow CO_2 + 3HCl + HF$$
 (1)

Similar dehalogenations have been observed when halomethanes are reduced in aqueous air-saturated systems.<sup>10b,23,24</sup> The amounts of products ([Cl<sup>-</sup>]  $\leq 200 \,\mu$ M, [F<sup>-</sup>]  $\leq 50 \,\mu$ M) detected during the induction period were much smaller than those measured thereafter. Efforts to fit the kinetic data to any simple rate law were unsuccessful. For these reasons, analysis of the kinetic data focused on results obtained during the second stage of the CCl<sub>3</sub>F transformation.

Reaction rates were highest at the beginning of the second process and remained constant for about 1 min before gradually decreasing. Data obtained during the early stage of the second process were used to calculate initial rates of chloride and fluoride formation,  $r(Cl^-)_i$  and  $r(F^-)_i$ , and the corresponding photonic efficiencies, P.E. $(Cl^-)_i$  and P.E. $(F^-)_i$ , respectively. These parameters were employed to characterize the kinetics of the photoreaction. The initial rates of chloride and fluoride formation were 700 and 100 times higher, respectively, as compared to the values measured at the start of the induction period. In all experiments involving suspensions prepared with oxygen,  $r(Cl^-)_i$  was much higher than  $r(F^-)_i$  during the second

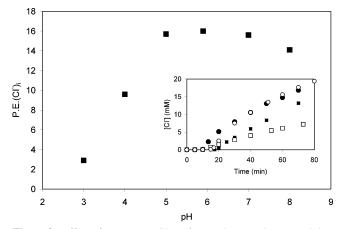


**Figure 2.** P.E.(Cl<sup>-</sup>)<sub>i</sub> vs [HCO<sub>2</sub><sup>-</sup>]. Suspensions were air-saturated, were irradiated with  $I_0 = 1.0 \times 10^{-6}$  M photons s<sup>-1</sup>, and were buffered at pH 5.9 with 2.0 mL CCl<sub>3</sub>F and 0.50 g L<sup>-1</sup> TiO<sub>2</sub>. The linear relationship between P.E.(Cl<sup>-</sup>)<sub>i</sub> and [HCO<sub>2</sub><sup>-</sup>]<sup>0.5</sup> is shown in the inset.

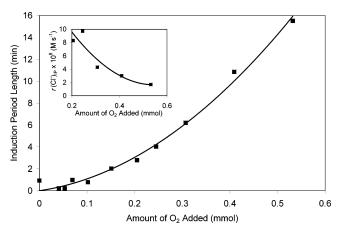
step. Efficiencies of P.E.(Cl<sup>-</sup>)<sub>i</sub> = 16 and P.E.(F<sup>-</sup>)<sub>i</sub> = 0.29 were obtained from the data of Figure 1. Throughout this phase of the reaction, Cl<sup>-</sup> concentrations were approximately 75 times higher than [F<sup>-</sup>]. The amount of chloride measured after 30 min of irradiation exceeded both the solubility limit of CCl<sub>3</sub>F in H<sub>2</sub>O (8.1 mM)<sup>19</sup> and the "concentration" of TiO<sub>2</sub> formula units (6.3 mM) in the suspension. GC-MS analysis of an aerated TiO<sub>2</sub> suspension containing 2 mL CCl<sub>3</sub>F and 0.3 M HCO<sub>2</sub><sup>-/</sup> HCO<sub>2</sub>H buffer at pH 5.9 illuminated for 1 h yielded CHCl<sub>2</sub>F as the only gaseous halogenated product. Efforts to detect additional possible products, such as CH<sub>2</sub>ClF, CCl<sub>2</sub>F–CCl<sub>2</sub>F, CClF=CClF, or other halogenated ethylenes, were not successful. Trace amounts of CCl<sub>2</sub>F<sub>2</sub> (but not of CHCl<sub>2</sub>F) were noticed occasionally, which is an impurity found in commercial samples of CFC 11.

Figure 2 illustrates the dependence of  $P.E.(Cl^{-})_i$  on formate buffer concentration. At pH = 5.9, formate accounted for 99.4% of the buffer, meaning that the [buffer] can be represented as  $[HCO_2^{-}]$ . The initial photonic efficiencies increased steadily with buffer concentration, and over 20 mM Cl<sup>-</sup> was produced after 1 h of irradiating suspensions that contained more than 0.3 M buffer. Depicted in the inset of Figure 2 is the linear relationship between P.E.(Cl<sup>-</sup>)<sub>i</sub> and [HCO<sub>2</sub><sup>-</sup>]<sup>0.5</sup>. P.E.(Cl<sup>-</sup>)<sub>i</sub> approached zero in suspensions containing lower buffer concentrations, implying that the best-fit line in the inset was expected to intersect the origin as well. Linear regression analysis determined that the actual small intercept value (-1.9)was within one standard deviation of the anticipated value of zero. A straight line was also obtained when  $P.E.(Cl^{-})_{i}^{-1}$  was plotted as a function of  $[HCO_2^{-}]^{-1}$ , which in earlier studies of the phototransformations of halogenated compounds was interpreted as indicative of processes controlled by reactions on the TiO<sub>2</sub> surface.<sup>25</sup> This interpretation conflicts with a significant amount of evidence, such as the high P.E.(Cl<sup>-</sup>)<sub>i</sub> values shown in Figures 2, 3, and 5, that the CFC photoreduction actually occurred through a chain reaction. Furthermore, earlier results involving CCl<sub>3</sub>F reduction in degassed TiO<sub>2</sub> suspensions were also consistent with a chain mechanism.8 Therefore, the present data was analyzed within the paradigm of a chain process as well.

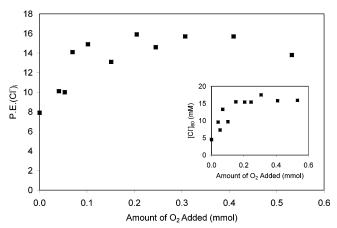
As shown in Figure 3, the efficiency of  $Cl^-$  generation increases as the acidity decreases up to pH = 5 and remains fairly constant thereafter. Variations in pH were achieved by changing the ratio of [NaHCO<sub>2</sub>] to [HCO<sub>2</sub>H] while maintaining the total buffer concentration constant at 0.3 M. Between pH 3



**Figure 3.** Effect of pH on P.E.(Cl<sup>-</sup>)<sub>i</sub> of aerated suspensions containing 0.30 M formic acid/formate buffer, 2.0 mL CFC 11, and 0.50 g L<sup>-1</sup> TiO<sub>2</sub>. Suspensions were illuminated with  $I_0 = 1.0 \times 10^{-6}$  M photons s<sup>-1</sup>. Presented in the inset is the evolution of Cl<sup>-</sup> over time for suspensions at pH 3.0 ( $\Box$ ), 4.0 ( $\blacksquare$ ), 5.9 ( $\bullet$ ), and 8.0 ( $\bigcirc$ ).



**Figure 4.** Length of average induction period vs amount of added  $O_2$  for suspensions that were initially degassed with Ar. All suspensions contained 0.30 M formate/formic acid buffer at pH 5.9, 0.50 g L<sup>-1</sup> TiO<sub>2</sub>, and 2.0 mL CFC 11 and were irradiated with  $I_0 = 1.0 \times 10^{-6}$  M photons s<sup>-1</sup>. The inset shows the effect of O<sub>2</sub> on *r*(Cl<sup>-</sup>) measured during the first 3 min of the induction period.



**Figure 5.** Effect of the amount of added  $O_2$  on P.E.(Cl<sup>-</sup>)<sub>i</sub> for degassed suspensions with 0.50 g L<sup>-1</sup> TiO<sub>2</sub>, 2.0 mL CFC 11, and 0.30 M formic acid/formate buffer at pH 5.9 and  $I_0 = 1.0 \times 10^{-6}$  M photons s<sup>-1</sup>. Shown in the inset are the [Cl<sup>-</sup>] obtained after 60 min illumination as a function of the amount of added O<sub>2</sub>.

and 5, the initial photonic efficiency increased from 2.8 to 16. Reactions in suspensions at pH > 8 could not be monitored because of the interference of hydroxide ions with the ISE measurements. Chloride ion formation versus time data for

reactions at pH 3.0, 4.0, 5.9, and 8.0 displayed in the inset show that the Cl<sup>-</sup> yield during the reaction changed with pH in the same manner as P.E.(Cl<sup>-</sup>)<sub>i</sub>. Photoreductions of CCl<sub>3</sub>F in suspensions with different pH values exhibited similar induction periods and were identical in all respects, excluding  $r(Cl^{-})$ .

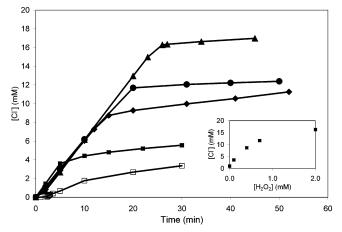
Several experiments were performed using lower light intensities. P.E.(Cl<sup>-</sup>)<sub>i</sub> increased from 16 to 52 by decreasing  $I_0$ from 1.1 × 10<sup>-6</sup> to 3.0 × 10<sup>-7</sup> M photons s<sup>-1</sup>. The Cl<sup>-</sup> formations were slower at lower light intensities but the decline in r(Cl<sup>-</sup>)<sub>i</sub> was not as significant as the decrease in  $I_0$ . Hence, P.E.(Cl<sup>-</sup>)<sub>i</sub> increased as the light intensity decreased. However, systematic studies of the dependence of r(Cl<sup>-</sup>) on  $I_0$  were not possible since low light intensities decreased significantly the rate of chloride production during the induction period. This, in turn, resulted in a very long and less reproducible induction period, which continued for more than 60 min at the lowest light intensity employed.

Figures 4 and 5 depict kinetic aspects of the photoreaction as a function of the amount of O<sub>2</sub> in titania suspensions. Known volumes of O2 gas were injected into deaerated suspensions prior to irradiation. Figure 4 shows that the average value of the induction period lengthened with the amount of oxygen gas added. Short induction periods, up to 3 min, were measured for air-free systems (average length = 1 min) and were attributed to air leaks that occurred during the injection of liquid CCl<sub>3</sub>F.<sup>8</sup> Irradiation of suspensions containing up to  $2 \times 10^{-4}$  moles of O<sub>2</sub> resulted in induction periods indistinguishable from those of analogous air-free suspensions. Addition of  $5.3 \times 10^{-4}$  mol O<sub>2</sub> to a deaerated reaction vessel caused the induction period to last  $15 \pm 3$  min, which was the typical length for air-saturated suspensions. Such a result was expected since that amount of oxygen is within the range of O<sub>2</sub> concentrations estimated for air-saturated suspensions (5.2–5.5  $\times$  10<sup>-4</sup> mol).

The inset of Figure 4 illustrates that  $r(Cl^-)_{IP}$ , the rate of chloride production measured during the first 3 min of the induction period, decreased as the amount of O<sub>2</sub> increased. Data from experiments using less than  $2 \times 10^{-4}$  mol O<sub>2</sub> were not included in the inset since their induction periods were less than 3 min. Although suspensions that initially contained more O<sub>2</sub> exhibited lower rates of chloride formation prior to the onset of the second stage of the reaction, their induction periods were longer. This resulted in higher chloride concentrations measured at the end of the induction period. For instance, chloride yields measured immediately prior to the second step of the reaction steadily increased from  $5.8 \times 10^{-5}$  M to  $4.6 \times 10^{-4}$  M ( $6.5 \times 10^{-6}$  to  $5.2 \times 10^{-5}$  moles) as the amount of O<sub>2</sub> increased from  $4.1 \times 10^{-5}$  to  $5.3 \times 10^{-4}$  moles.

Varying the oxygen content of the suspension also affected P.E.(Cl<sup>-</sup>)<sub>i</sub> and [Cl<sup>-</sup>]<sub>60</sub> ([Cl<sup>-</sup>] measured after 60 min of illumination), which was employed to compare Cl<sup>-</sup> yields obtained after extended periods of illumination. As portrayed in Figure 5 and in the inset, both quantities increased rapidly with the injection of small amounts of O<sub>2</sub> prior to irradiation until maximum values were achieved at ~1 × 10<sup>-4</sup> mol O<sub>2</sub>. Higher O<sub>2</sub> concentrations had no effect on either the photonic efficiency or the amount of chloride produced. As was the case for the length of the induction period, results of experiments using  $5.3 \times 10^{-4}$  mol O<sub>2</sub> were similar to those of an air-saturated suspension: P.E.(Cl<sup>-</sup>)<sub>i</sub> = 14 and [Cl<sup>-</sup>]<sub>60</sub> = 16 mM. Suspensions containing less than  $5 \times 10^{-5}$  moles of O<sub>2</sub> yielded photonic efficiencies and chloride concentrations that approached the corresponding values measured in air-free suspensions.<sup>8</sup>

Experiments were also performed to determine the effects that resulted when  $O_2$  was introduced into air-free suspensions



**Figure 6.** Plot of Cl<sup>-</sup> production as a function of time for Ar-saturated suspensions containing zero ( $\Box$ ), 0.1 mM ( $\blacksquare$ ), 0.4 mM ( $\blacklozenge$ ), 0.7 mM ( $\blacklozenge$ ), and 2.0 mM ( $\blacktriangle$ ) H<sub>2</sub>O<sub>2</sub>. Suspensions were irradiated with  $I_0 = 1.0 \times 10^{-6}$  M photons s<sup>-1</sup> and contained 2.0 mL CFC 11, 0.50 g L<sup>-1</sup> TiO<sub>2</sub>, and 0.30 M formic acid/formate buffer at pH 5.9. The inset shows the concentration of Cl<sup>-</sup> following the completion of the "fast step" in air-free suspensions as a function of the concentration of H<sub>2</sub>O<sub>2</sub> added prior to irradiation.

after the induction period was completed. First, a standard Arsaturated suspension was prepared and irradiated. After 40 s of irradiation, the maximum reaction rate was measured and then one of the rubber septa used to seal the photoreactor was punctured briefly with a syringe needle. Interestingly, the photoreaction was not quenched by the small amount of air introduced into the vessel. Instead, addition of O2 increased  $r(Cl^{-})$  during the rest of the photoreaction since the chloride yield measured after 1 h of irradiation was 7.6 mM. This is 50% higher than [Cl<sup>-</sup>] measured in an air-free reaction (5.0 mM) but is much less than the concentration produced in an air-saturated suspension (15 mM). These results agree with the data displayed in Figures 4 and 5, which show that the presence of a small amount of oxygen in the system increased significantly both  $r(Cl^{-})$  and the yield of chloride ions measured after longer illumination times without lengthening appreciably the induction period.

Earlier studies have shown that photolysis of TiO<sub>2</sub> suspensions containing organic materials and air induces reduction of  $O_2$ , forming intermediate peroxide species such as  $H_2O_2$ .<sup>11,26–28</sup> Thus, a possible explanation for the enhanced CFC 11 photoreduction when air is introduced in the titania suspensions involves participation of a peroxide in the reduction mechanism. Attempts were made to detect peroxides after the induction period of photolyzed suspensions initially containing air using the iodide method.<sup>28</sup> However, the results were erratic probably because of problems associated with the length of the induction periods and due to the post-irradiation reaction that occurs in the CFC 11 system.<sup>8</sup> Another approach consisted of adding hydrogen peroxide prior to irradiation of air-free suspensions. Figure 6 shows the evolution of [Cl<sup>-</sup>] during irradiation of TiO<sub>2</sub> suspensions containing up to 2.0 mM H<sub>2</sub>O<sub>2</sub>. In all cases, a short induction period was observed, typical of reactions in Arsaturated systems. After the induction period, Cl- was generated at its highest rate for a much longer period of time as compared to air-free and air-saturated suspensions. Each of the kinetic runs with peroxide was followed by a blank experiment in which the TiO<sub>2</sub> material was substituted with light-insensitive SiO<sub>2</sub> particles as described in the Experimental Methods section. Insignificant [Cl<sup>-</sup>] were detected after extensive illumination, confirming that the data included in Figure 6 resulted from

processes initiated by the titania particles and not by direct excitation of  $H_2O_2$ .

In the TiO<sub>2</sub> suspensions containing H<sub>2</sub>O<sub>2</sub>,  $r(Cl^{-})_i$  remained constant for up to 25 min; the duration of a constant rate of chloride release depended on the amount of H<sub>2</sub>O<sub>2</sub> added. In contrast, rapid chloride formation lasted only for 30-40 s for degassed systems and for 1 min in air-saturated suspensions. Following the extended period of rapid chloride production in the  $H_2O_2$  systems,  $r(Cl^-)$  suddenly decreased by an order of magnitude or more. Such an abrupt change in reaction rate was also unique to the H2O2 systems since chloride formation decreased gradually during extended illumination of suspensions (with or without air) in the absence of added H<sub>2</sub>O<sub>2</sub>. Although higher  $[H_2O_2]$  led to a greater chloride yield, the inset of Figure 6 reveals that  $[Cl^-]$  measured at the end of the extended "fast step" began to approach a maximum value of  $\sim 20$  mM at high [H<sub>2</sub>O<sub>2</sub>]. Suspensions containing peroxide yielded a P.E.(Cl<sup>-</sup>)<sub>i</sub> value of 12 irrespective of  $[H_2O_2]$ , which lies between P.E. $(Cl^-)_i$ = 7.9 for air-free suspensions and P.E.(Cl<sup>-</sup>)<sub>i</sub> = 16 for air-saturated systems. On the other hand, P.E.(F<sup>-</sup>) measured in an air-free suspension containing 2.0 mM H<sub>2</sub>O<sub>2</sub> was 0.58, which is greater than the efficiencies for both an Ar-saturated suspension (0.18) and an air-saturated suspension (0.29).

#### Discussion

As in the case of the CFC 11 photoreduction in air-free systems,8 irradiation of TiO2 suspensions containing trichlorofluoromethane, formate buffer, and O2 yielded CHCl2F, Cl-, and small amounts of F<sup>-</sup> in a two-stage process. Furthermore, photolysis of suspensions with and without O<sub>2</sub> produced Cl<sup>-</sup> concentrations during the second stage that were higher than both the TiO<sub>2</sub> concentration and the solubility limit of CCl<sub>3</sub>F in water. These observations mean that in both systems the titania particles acted as sensitizers and that CFC molecules present in the dispersed CCl<sub>3</sub>F droplets participated in the photoreactions. Other common features of the CCl<sub>3</sub>F phototransformation in suspensions with and without  $O_2$  are (a) small Cl<sup>-</sup> and F<sup>-</sup> concentrations formed during the induction period (Figure 1 and inset) with a low  $[Cl^-]$  to  $[F^-]$  ratio (~3: 1); (b) much larger  $Cl^{-}$  and  $F^{-}$  concentrations were photogenerated after the induction period; (c) maximum  $r(Cl^{-})$  and  $r(F^{-})$ values were achieved at the beginning of the second step, but the rates declined as the reaction proceeded (Figure 1, Figure 3 inset); (d) significantly more Cl<sup>-</sup> than F<sup>-</sup> was produced during the second step of the reaction (Figure 1); (e) higher concentrations of formate ions increased the rate of Cl<sup>-</sup> generation (Figure 2); (f) low P.E.(Cl<sup>-</sup>)<sub>i</sub> values were obtained in acidic suspensions (Figure 3); and (g) photonic efficiencies increased as the light intensity decreased.

The fact that  $[Cl^-] \gg 3[F^-]$  during the second step confirmed the notion that the photoreaction involved a reduction of CCl<sub>3</sub>F to CHCl<sub>2</sub>F, and not a transformation similar to reaction 1. In analogy to the data obtained with degassed suspensions,<sup>8</sup> the P.E.(Cl<sup>-</sup>)<sub>i</sub> values shown in Figures 2, 3, and 5 indicate that the rate of product formation was many times greater than the incident light intensity. Efficiencies of product formation much higher than the intensity of incident radiation and inhibition by oxygen are typical features exhibited by free-radical chain reductions of halogenated hydrocarbons, including the CCl<sub>3</sub>F photoreduction in TiO<sub>2</sub> systems free of O<sub>2</sub>.<sup>6,8-10</sup> Obviously, CFC 11 was photoreduced via a similar free-radical chain process in suspensions initially containing oxygen.

The numerous similarities of the  $CCl_3F$  photoreduction in suspensions with and without  $O_2$  mentioned above suggest that both transformations take place in a somewhat similar manner. The following mechanism was proposed for the photoinitiated chain reduction of CCl<sub>3</sub>F in deaerated TiO<sub>2</sub> suspensions:<sup>8</sup>

$$\mathrm{TiO}_{2} + \mathrm{h}\nu \rightarrow \mathrm{h_{vb}}^{+} + \mathrm{e_{cb}}^{-}$$
(2)

$$h_{vb}^{+} + e_{cb}^{-} \rightarrow heat$$
 (3)

$$\mathbf{h_{vb}}^{+} + \mathbf{H_2O} \to \mathbf{OH}^{\bullet} + \mathbf{H}^{+}$$
(4)

$$\mathbf{h_{vb}}^{+}/\mathrm{OH}^{\bullet} + \mathrm{HCO}_{2}^{-} \rightarrow {}^{\bullet}\mathrm{CO}_{2}^{-} + \mathrm{H}^{+}/\mathrm{H}_{2}\mathrm{O}$$
(5)

$$^{\bullet}\mathrm{CO}_{2}^{-} + \mathrm{TiO}_{2} \rightarrow \mathrm{e_{cb}}^{-} + \mathrm{CO}_{2} \tag{6}$$

$$\mathbf{e_{cb}}^{-} + \mathbf{CCl}_3 \mathbf{F} \to \mathbf{^{\circ}CCl}_2 \mathbf{F} + \mathbf{Cl}^{-} \tag{7}$$

$$^{\bullet}\mathrm{CO}_{2}^{-} + \mathrm{CCl}_{3}\mathrm{F} \rightarrow ^{\bullet}\mathrm{CCl}_{2}\mathrm{F} + \mathrm{Cl}^{-} + \mathrm{CO}_{2}$$
(8)

$$^{\bullet}\mathrm{CCl}_{2}\mathrm{F} + \mathrm{HCO}_{2}^{-} \rightarrow ^{\bullet}\mathrm{CO}_{2}^{-} + \mathrm{HCCl}_{2}\mathrm{F}$$
(9)

$$^{\bullet}\mathrm{CCl}_{2}\mathrm{F} + ^{\bullet}\mathrm{CO}_{2}^{-} \rightarrow :\mathrm{CCl}\mathrm{F} + \mathrm{Cl}^{-} + \mathrm{CO}_{2} \qquad (10)$$

$$^{\bullet}CCl_{2}F + e_{cb}^{-} \rightarrow :CClF + Cl^{-}$$
(11)

$$:CCIF + 2H_2O \to HCO_2^{-} + 3H^{+} + CI^{-} + F^{-} \quad (12)$$

Subsequent electron paramagnetic resonance (EPR) measurements have confirmed that  ${}^{\bullet}CO_2^{-}$  radicals are photogenerated in degassed TiO<sub>2</sub> suspensions containing formate ions,<sup>12</sup> providing support for the sequence of steps 2-5. The standard reduction potential of conduction band electrons is -0.45 V in the pH 5.9 suspension,<sup>29</sup> and formyl radical anions are stronger reducing agents ( $E^{\circ} = -1.8 \text{ V}$  for  $CO_2/^{\circ}CO_2^{-}$ ).<sup>30</sup> Both  $^{\circ}CO_2^{-}$ and  $e^{-}_{cb}$  are capable of reducing CCl<sub>3</sub>F since  $E^{\circ} = -0.44$  V for the CCl<sub>3</sub>F/•CCl<sub>2</sub>F, Cl<sup>-</sup> redox couple.<sup>31</sup> The kinetics of the CFC photoreduction in air-free suspensions was well rationalized with the mechanism presented above using the following assumptions: (a) steps 7 and 8 contributed equally to start the reduction of CCl<sub>3</sub>F, but the latter reaction predominated at longer times; (b) although chain initiation occurred on the oxide surface, propagation steps 8 and 9, as well as the termination sequence of steps 10 and 12, took place mainly in the solution bulk or on the double layer around the oxide particles; (c) step 11 was a minor contributor to chain termination; and (d) adsorption of •CCl<sub>2</sub>F and :CClF onto the semiconductor surface was insignificant.

Several results of the present study are consistent with these assumptions. For instance, the data of Figure 3 indicate that the CFC reduction remained equally efficient in suspensions with pH values above and below the point of zero charge of 6.2 for P-25 TiO2. 32,33 Thus, chain propagation was unaffected by the differences in TiO2 surface chemistry that arise upon changing the pH from 5 to 8. Given the charged nature of  $^{\circ}CO_2^{-}$ , such observation suggests that chain propagation occurs away from the oxide surface and supports assumption (b). Also, the solubility of CCl<sub>3</sub>F in water is unaffected by the TiO<sub>2</sub> particles, which supports assumption (d) because adsorption of the CFC on the oxide surface is negligible. The mechanism above is able to rationalize numerous observations made during the second phase of the reaction in this study. In agreement with step 9, GC-MS measurements detected only CHCl<sub>2</sub>F after photolysis of standard suspensions. Dimerizations of •CCl<sub>2</sub>F and :CClF must not be important termination events because the products

of such reactions (FCl<sub>2</sub>C-CCl<sub>2</sub>F and FClC=CClF) were not observed. The high [HCO<sub>2</sub><sup>-</sup>] present in standard suspensions ensured that hydrogen atom abstraction by •CCl<sub>2</sub>F was faster than chain termination reactions. As illustrated in Figure 2, lowering [HCO<sub>2</sub><sup>-</sup>] decreases the photoreaction efficiency since step 9 becomes slower under such conditions, increasing the importance of terminations. Efficient chain propagation via steps 8 and 9 explains the fact that P.E.(Cl<sup>-</sup>)<sub>i</sub>  $\gg$  1 and also that [Cl<sup>-</sup>]/ [F<sup>-</sup>] = 75 throughout the illumination instead of the 3/1 value anticipated if termination was predominant.

As shown in Figures 1 and 4,  $O_2$  molecules present in the suspensions delayed the onset of the CCl<sub>3</sub>F chain photoreaction and decreased  $r(Cl^{-})$  during the induction period. A simple interpretation is that oxygen retarded the CFC reduction via consumption of the photogenerated  $^{\circ}CO_2^{-}$  and  $e_{cb}^{-}$ . Therefore, the induction period corresponded to the time required to transform O<sub>2</sub> into H<sub>2</sub>O<sub>2</sub>, after which the CFC 11 reduction was to proceed as in air-free systems. However, continuous photolysis beyond the induction period of suspensions that initially contained air always produced more Cl<sup>-</sup> and at a higher rate than reactions in degassed suspensions of identical composition. P.E.( $Cl^{-}$ )<sub>i</sub> doubled from 7.9 to 16 and the average chloride concentration after 60 min increased from 5 mM to 16 mM in air-free and air-saturated suspensions, respectively. In fact, the P.E.(Cl<sup>-</sup>)<sub>i</sub> values displayed in Figures 2, 3, and 5 are, at least, a factor of 2 higher than the corresponding efficiencies obtained in the absence of O<sub>2</sub>.<sup>8</sup> The surprising enhancement of the photoreduction rate by addition of oxygen is best illustrated in Figure 5, which shows a continuous increase in P.E. $(Cl^{-})_i$  with rising amounts of O<sub>2</sub>. Larger yields of chloride ions and higher  $r(Cl^{-})$  were observed also when a small amount of air was allowed to enter degassed suspensions in which the chain process was already underway.

Obviously, rationalization of the rate enhancements induced by  $O_2$  requires modification of the mechanism described by steps 2–12. Reduction of oxygen via photolysis of TiO<sub>2</sub> electrodes and films in HCO<sub>2</sub>H/HCO<sub>2</sub><sup>-</sup> solutions is known to form peroxides, and some of these remain bound to the oxide surface.<sup>11,26b</sup> This process can be represented by the overall reaction

$$e_{cb}^{-} + {}^{\bullet}CO_{2}^{-} + O_{2} + 2H^{+} \rightarrow H_{2}O_{2} + CO_{2}$$
 (13)

where  $H_2O_2$  is here used to represent both peroxide molecules that remain surface-bound and those that desorb into solution. Reduction of  $O_2$  by  $e_{cb}^-$  and  ${}^{\bullet}CO_2^-$  is anticipated to be mainly a surface reaction which is the origin of the induction period. At high [O<sub>2</sub>], this process predominates over steps 7 and 8 as well as over the reduction of the peroxide to water. Formation of peroxides on or next to the oxide surface facilitates their reduction via

$$\mathbf{e_{cb}}^{-} + \mathbf{H}_2 \mathbf{O}_2 \rightarrow \mathbf{OH}^{-} + \mathbf{OH}^{\bullet}$$
(14)

An analogous reduction of the peroxide by  ${}^{\circ}CO_2^{-}$  occurs;<sup>18</sup> the consequences of such a step will be discussed below. At the high [HCO<sub>2</sub><sup>-</sup>] present in the suspensions, reaction 14 is followed by a fast step 5, which converts the weakly reducing  $e_{cb}^{-}$  into the strong reductant  ${}^{\circ}CO_2^{-}$ . In addition to accelerating the reduction of CCl<sub>3</sub>F, such conversion hinders charge-carrier recombination (step 2) involving either  $e_{cb}^{-}$  or electrons trapped in lattice defects.<sup>4a</sup> An additional advantage of transforming  $e_{cb}^{-}$  into  ${}^{\circ}CO_2^{-}$  is that formyl radical anions can diffuse away from the oxide surface, allowing them to react with CCl<sub>3</sub>F molecules present in solution and decreasing electron injection via step 6.

Step 14 is predicted to be an important process immediately at the end of the induction period, where the peroxide concentration is highest. The net effect of this process is to increase the number of CCl<sub>3</sub>F molecules that are reduced by the photogenerated reductants, leading to higher P.E.(Cl<sup>-</sup>)<sub>i</sub> values for suspensions that initially contained  $O_2$ . Conversion of  $e^-_{cb}$  into  ${}^{\circ}CO_2^{-}$ explains why the P.E.( $Cl^{-}$ )<sub>i</sub> values obtained at pH < 5 (see Figure 3) are at least 5 times higher than those determined within the same acidity range for air-free suspensions (Figure 4 of ref 8). In this range of proton concentrations, the reducing power of  $e_{cb}^{-}$  drops increasingly as pH decreases,<sup>8</sup> whereas the redox potential of the  $CO_2/CO_2^-$  couple remains unchanged (the pKa of the •CO<sub>2</sub>H radical is 1.4).<sup>31</sup> Although some hydroxyl radicals will react with formic acid at low pH, the resulting 'CO<sub>2</sub>H will dissociate to form  ${}^{\bullet}CO_2^{-}$  which can then participate in the chain propagation.

Efforts were made to assess numerically the impact of steps 13 and 14 by means of kinetic expressions derived for the oxygen-free system from the standard steady-state approximation for long-chain processes.8 This derivation was based on the following assumptions: (1) initiation is rate-determining and occurs with a rate equal to that of termination and (2) all propagation steps occur with the same rates, which are much higher than that of the termination process.<sup>16</sup> The effectiveness of chain initiation is represented by  $\xi_i$  (the initiation rate ( $r_{init}$ )) divided by  $I_0$ ) which measures the fraction of initially photogenerated reductants ( $e_{cb}^{-}$  plus  $CO_2^{-}$ ) that react with CCl<sub>3</sub>F. Step 12 is the only source for F<sup>-</sup>, and under steady-state conditions, the rate of this reaction is equal to the rate of termination  $(r_t)$  and also to  $r_{init}$ . Hence,  $r(F^-)_i = r_t = r_{init}$ , meaning that  $\zeta_i$ = P.E.( $F^-$ )<sub>i</sub> because P.E.( $F^-$ )<sub>i</sub> =  $r(F^-)_i/I_0$ . Occurrence of steps 13 and 14 in suspensions initially saturated with air implies that  $\zeta_i$  for such systems must be higher than the value measured in the absence of air. Such a prediction is consistent with the data since P.E.( $F^{-}$ )<sub>i</sub> = 0.29 for air-saturated suspensions whereas a value of 0.18 was typical of air-free systems.

The  $P.E.(F^{-})_i$  value also enables estimation of the kinetic chain length (kcl) that is available from the ratio  $r_{\rm p}/r_{\rm t}$  = P.E.(Cl<sup>-</sup>)<sub>i</sub>/P.E.(F<sup>-</sup>)<sub>i</sub>, where  $r_p$  is the propagation rate. For airsaturated suspensions, kcl = 55, as compared with a value of 44 determined for air-free systems. Such large kcl values justify the use of the steady-state approximation. Another consequence of this approximation is that the cross-termination step 10 involving both chain carriers, •CO<sub>2</sub><sup>-</sup> and •CCl<sub>2</sub>F, is only feasible if their steady-state concentrations are very similar,  $[^{\circ}CO_2^{-}]_{ss}$  $\approx$  [•CCl<sub>2</sub>F]<sub>ss</sub>. Evaluation of these concentrations was possible from eqs 13 and 17 of ref 8, together with the kinetic parameters obtained for air-free systems and the  $\zeta_i$  value of air-saturated suspensions. The results were  $[^{\circ}CO_2^{-}]_{ss} = 1.8 \times 10^{-8} \text{ M}$  and  $[{}^{\bullet}\text{CCl}_2\text{F}]_{ss}$  = 1.0  $\times$  10^{-8} M as compared with 1.4  $\times$  10^{-8} M and  $1.2 \times 10^{-8}$  M, respectively, for analogous air-free systems.<sup>8</sup> Evaluation of  $k_8$  and  $k_9$  (by means of eqs 15 and 16, ref 8) yielded  $1.1 \times 10^5$  and  $3.1 \times 10^3$  M<sup>-1</sup> s<sup>-1</sup>, respectively, which compare well with the earlier values of 7.2  $\times$  10<sup>4</sup> and 1.9  $\times$  $10^3 \text{ M}^{-1} \text{ s}^{-1}$ .

Despite the reasonable agreement between the concentrations of chain carriers and of the rate constants from the present and previous studies, other results were not entirely consistent with the mechanism. An example is the test carried out by means of the rate law derived for the photoreduction of CCl<sub>3</sub>F in suspensions free of  $O_2^{8}$ 

$$r(\text{Cl}^{-})_{i} = (k_{8} k_{9} \zeta_{i} I_{o}/k_{10})^{0.5} ([\text{HCO}_{2}^{-}][\text{CCl}_{3}\text{F}])^{0.5}$$
(15)

which was obtained from the rate equation of step 8 and the

standard steady-state approximations for long-chain processes. In this expression,  $k_8$ ,  $k_9$ , and  $k_{10}$  are the rate constants of the corresponding elementary steps in the mechanism. Data from the inset of Figure 2 is consistent with the relationship between  $r(Cl^{-})_i$  and  $[HCO_2^{-}]^{0.5}$  predicted by eq 15. Confirmation of the dependence of  $r(Cl^{-})_i$  on  $I_0^{0.5}$  was not feasible because of the experimental difficulties mentioned before but a few runs carried out at low light intensity yielded lower reaction rates, providing qualitative support for the rate law. As in the air-free system,<sup>8</sup> verification of the dependence of  $r(Cl^{-})_i$  on  $[CCl_3F]^{0.5}$  was impossible because of the limited solubility of the CFC in H<sub>2</sub>O. Tests of the validity of eq 15 in systems containing O<sub>2</sub> consisted of finding the  $\zeta_i$  value required to obtain P.E.(Cl<sup>-</sup>)<sub>i</sub> = 16, the typical value for air-saturated systems, using  $k_8 = 7.2 \times 10^4$  $M^{-1} s^{-1}, k_9 = 1.9 \times 10^3 M^{-1} s^{-1}, k_{10} = 1 \times 10^9 M^{-1} s^{-1}, I_0$  $= 1.1 \times 10^{-6}$  M photons s<sup>-1</sup>, [HCO<sub>2</sub><sup>-</sup>] = 0.30 M, and [CCl<sub>3</sub>F] = 8.1  $\times$  10<sup>-3</sup> M. The calculation yielded  $\zeta_i$  = 0.85 instead of the experimental value of 0.29.

This discrepancy implies that the mechanistic sequence of steps 2–14 is unable to describe well the effect exerted by O<sub>2</sub> and that additional processes must be taken into consideration. Oxygen reacts fast with halogenated carbon-centered radicals,<sup>23b,34</sup> for example, •CCl<sub>3</sub> forms •O<sub>2</sub>CCl<sub>3</sub> with  $k = 2-3 \times 10^9$  M<sup>-1</sup> s<sup>-1</sup>. Generation of •O<sub>2</sub>CCl<sub>2</sub>F is known to occur via<sup>34b</sup>

$$O_2 + {}^{\bullet}CCl_2F \rightarrow {}^{\bullet}O_2CCl_2F \tag{16}$$

 $k_{16}$  has not been determined but should be similar to that for the analogous reaction involving °CCl<sub>3</sub>. Halogenated peroxy radicals are oxidizers and °O<sub>2</sub>CCl<sub>3</sub> abstracts a H atom from 2-propanol with  $k = 7 \times 10^3 \text{ M}^{-1} \text{ s}^{-1}$ .<sup>35</sup> Hence, the following reaction seems reasonable because HCO<sub>2</sub><sup>-</sup> and 2-propanol exhibit similar abilities as H-donors

$$^{\circ}O_2CCl_2F + HCO_2^{-} \rightarrow ^{\circ}CO_2^{-} + HO_2CCl_2F$$
 (17)

Halogenated hydroperoxides decay in water with complete loss of all halogen atoms via a mechanism that remains unclear;<sup>36</sup> an analogous reaction seems feasible for HO<sub>2</sub>CCl<sub>2</sub>F

$$HO_2CCl_2F + H_2O \rightarrow 2Cl^- + F^- + products$$
 (18)

The sequence of steps 16-18 is one of the possible mechanisms that can contribute to the complete decay of CCl<sub>3</sub>F during the induction period according to the overall reaction 1. However, occurrence of step 16 is questionable after the induction period in view of the low  $[O_2]$  that remains in the aqueous phase. On the other hand, numerous small CCl<sub>3</sub>F droplets are present in the stirred suspensions, and surrounding each of them is a thin layer called the diffusion film.<sup>37</sup> In this region, [CCl<sub>3</sub>F] decreases continuously from 10.9 M (the molarity of pure CCl<sub>3</sub>F at the droplet surface) to the limiting solubility in water. Both  $[HCO_2^{-1}]$ and  $[^{\circ}CO_2^{-}]$  are lower in this region than in the aqueous phase. These facts together with the higher oxygen solubility in the CFC than in H<sub>2</sub>O imply that [O<sub>2</sub>] is larger in the diffusion film than in the aqueous electrolyte. This means that the phasesegregated CFC dispersed in the aqueous electrolyte is the most probable place for reaction 16 to take place. Although the hydrolytic step 18 produces F<sup>-</sup>, the combination of such a reaction with steps 16 and 17 is not a chain termination process because 'CO<sub>2</sub><sup>-</sup> is regenerated. In other words, incorporation of steps 16-18 into the sequence of reactions 2-14 results in a more complex mechanism, which will exhibit a rate law different from eq 15 because  $r(F^{-})$  no longer measures the rate of termination.

The data presented in Figure 6 provides some support to the idea that in suspensions initially containing O<sub>2</sub>, peroxides produced during the induction period aided the subsequent photoreduction of CCl<sub>3</sub>F. Introduction of H<sub>2</sub>O<sub>2</sub> into degassed suspensions prior to irradiation circumvented the loss of e<sub>cb</sub><sup>-</sup> and  ${}^{\circ}CO_2^{-}$  via step 13 and increased P.E.(Cl<sup>-</sup>)<sub>i</sub> without lengthening the induction period. Although the disproportionation of H<sub>2</sub>O<sub>2</sub> generates O<sub>2</sub>, this reaction is very slow at room temperature even in the presence of suspended titania particles.<sup>38</sup> Hence, addition of peroxide to the suspensions resulted in O<sub>2</sub> amounts too low to affect the length of the induction periods. H<sub>2</sub>O<sub>2</sub> adsorbs on TiO<sub>2</sub> surfaces when peroxide solutions are in contact with titania.<sup>11,39</sup> Rough estimates of the peroxide adsorption onto the particles were obtained using reported values<sup>39b</sup> and yielded quantities amounting to about 2% of the H<sub>2</sub>O<sub>2</sub> added to the suspensions. These estimates are useful to interpret the data displayed in Figure 6, which yielded a P.E.( $Cl^{-}$ )<sub>i</sub> value (12) that is 50% higher than in the absence of peroxide and is independent of [H<sub>2</sub>O<sub>2</sub>]. Such results imply that enough H<sub>2</sub>O<sub>2</sub> was adsorbed in all cases to efficiently convert  $e_{cb}^{-}$  into  $\cdot CO_2^{-}$  through steps 14 and 5. According to this interpretation, the photoreduction of CCl<sub>3</sub>F in the presence of  $H_2O_2$  proceeds via steps 2–12 together with step 14, where the main change is a  $\zeta_i$  value higher than the initiation efficiency found without peroxide.

Several observations support this simple mechanism, including the fact that  $\xi_i = P.E.(F^-) = 0.58$  for suspensions containing 2.0 mM  $H_2O_2$  whereas an efficiency of 0.18 was determined without peroxide. Also, a  $\zeta_i$  value of 0.48 was needed to obtain P.E.(Cl<sup>-</sup>)<sub>i</sub> = 12 via eq 15; such an efficiency agrees well with the experimental result. Another feature typical of suspensions containing H<sub>2</sub>O<sub>2</sub> shown in Figure 6 is that [Cl<sup>-</sup>] increased linearly with time for periods much longer than in degassed systems without peroxide.<sup>8</sup> Addition of larger amounts of H<sub>2</sub>O<sub>2</sub> extended the length of time during which the system yielded a P.E.(Cl<sup>-</sup>)<sub>i</sub> of 12, up to 25 min when  $[H_2O_2] = 2.0$  mM. Consequently, longer initial periods of maximum chloride formation were due to the continuous transformation of H2O2 into •CO<sub>2</sub><sup>-</sup> radicals. Such a transformation occurred efficiently because any surface-bound peroxide consumed during the photoreaction was promptly replaced through adsorption from solution.

Interestingly, kcl was 20.7 for the suspensions with 2.0 mM  $H_2O_2$ , indicating that the photoreaction proceeded with an average chain length at least 2 times shorter than those of systems without peroxide. Occurrence of shorter chains in the peroxide systems can be understood in terms of reaction 19

$$H_2O_2 + {}^{\bullet}CO_2^{-} \rightarrow OH^{-} + OH^{\bullet} + CO_2$$
(19)

which in solution takes place with  $k_{19} = 6 \times 10^5 \text{ M}^{-1} \text{ s}^{-1.40}$ Although any  $^{\circ}\text{CO}_2^{-}$  radical consumed through this process will be regenerated via reaction 5, step 19 competes with step 8 and retards chain propagation. Further evidence that the retardation reaction limits the extent of the CFC photoreduction is obtained upon analysis of the data shown in the inset of Figure 6. The final Cl<sup>-</sup> concentration photogenerated during the fast stage was a nonlinear function of the peroxide concentration, and the ratio of the final [Cl<sup>-</sup>] to [H<sub>2</sub>O<sub>2</sub>] decreased continuously from 36 to 8 upon increasing the peroxide concentration from 0.1 to 2 mM. A similar trend is obtained from  $r_8/r_{19}$  (the ratio of rates from steps 8 and 19), which decreased continuously from 9.7 to 0.49 over the same range of [H<sub>2</sub>O<sub>2</sub>] values. Obviously, chain retardation via step 19 turns increasingly important at higher peroxide concentrations. In the simple mechanism, the propagation steps occurred mainly in the solution bulk, implying that consumption of peroxide molecules present in the liquid phase via step 19 limits their adsorption on the oxide surface.

Hydrogen peroxide has been found to increase the rate of photooxidation induced by  $TiO_2$  suspensions of several environmental pollutants, including phenol,<sup>41</sup> pesticides,<sup>42</sup> chlorinated organic compounds,<sup>43</sup> and *Escherichia coli*.<sup>44</sup> A declining influence of  $H_2O_2$  at high concentrations has been noted in several of these studies, and the optimal concentration of  $H_2O_2$  was also determined to be in the millimolar range. Although the effects induced by  $H_2O_2$  on the photoreduction of  $CCl_3F$  have been rationalized exclusively in terms of steps 14 and 19, recent results suggest that adsorption of the peroxide on the  $TiO_2$  surface yields a complex that is photosensitive.<sup>45</sup> The photodegradation of such complex may contribute to the limiting effect of the peroxide action in suspensions containing high  $[H_2O_2]$ .

## Conclusion

Irradiation of air-saturated titanium dioxide suspensions containing  $HCO_2^-$  and  $CCl_3F$  with UV light yields  $Cl^-$  and  $CHCl_2F$  through a free-radical chain reaction. Consumption of  $O_2$  during the induction period generates an increased number of  ${}^{\circ}CO_2^-$  radicals that can initiate the chain process. Reaction steps that occur in addition to those proposed for analogous reactions in deaerated suspensions are consistent with the experimental kinetic data showing higher P.E.( $Cl^-$ )<sub>i</sub> following a longer induction period.

Acknowledgment. This paper is dedicated to Professor M. R. Hoffman on his 60th birthday. We thank Degussa for the donation of  $TiO_2$  and  $SiO_2$  powder samples. We are grateful to Drs. G. Goodloe and E. Hughes for performing the GC-MS measurements. The Florida Solar Energy Center and NTC/DOC partially funded this research; the U.S. Navy CIVINS program supported the work of R.L.C.

#### **References and Notes**

(a) Rao, T. N.; Tryk, D. A.; Fujishima, A. In *Encyclopedia of Electrochemistry*; Bard, A. J., Stratmann, M., Eds.; Wiley: New York, 2002; Vol. 6, p 536.
 (b) Kisch, H. *Advances in Photochemistry*; Neckers, D. C., von Bunau, G., Jenks, W. S., Eds.; John Wiley: New York, 2001; p 93.

(2) Mills, A.; Le, Hunte, G. J Photochem. Photobiol., A 1997, 108, 1.
(3) Hoffmann, M. R.; Martin, S. T.; Choi, W.; Bahnemann, D. W.

(b) Hormann, M. K., Martin, S. T., Chor, W., Balmemann, D. W. Chem. Rev. 1995, 95, 69.

(4) (a) Rajh, T.; Ostafin, A. E.; Micic, O. I.; Tiede, D. M.; Thurnauer,
M. C. J. Phys. Chem. **1996**, 100, 4538. (b) Micic, O. I.; Zhang, Y.; Cromak,
K. R.; Trifunac, A. D.; Thurnauer, M. C. J. Phys. Chem. **1993**, 97, 7277.

(5) (a) Geshuni, S.; Itzhak, N.; Rabani, J. *Langmuir* **1999**, *15*, 1141. (b) Huang, Z. Y.; Barber, T.; Mills, G.; Morris, M.-B. J. Phys. Chem. **1994**, 98, 12746. (c) Hoffman, A. J.; Yee, H.; Mills, G.; Hoffmann, M. R. J. Phys. Chem. **1992**, *96*, 5540. (d) Hoffman, A. J.; Mills, G.; Yee, H.;

Hoffmann, M. R. J. Phys. Chem. 1992, 96, 5546.
(6) Radlowski, C.; Sherman, W. V. J. Phys. Chem. 1970, 74, 3043.

(7) Shen, T.-L.; Wooldridge, P. J.; Molina, M. J. In *Composition, Chemistry and Climate of the Atmosphere*; Singh, H. B., Ed.; Van Nostraud Reinhold: New York, 1995; Chapter 12.

(8) Calhoun, R. L.; Winkelmann, K.; Mills, G. J. Phys. Chem. B 2001, 105, 9739.

(9) Weaver, S.; Mills, G. Phys. Chem. B 1997, 101, 3769.

- (10) (a) Stark, J.; Rabani, J. J. Phys. Chem. B 1999, 103, 8524. (b) Choi,
- W.; Hoffmann, M. R. Environ. Sci. Technol. 1997, 31, 89.
  (11) Augustynski, J. In Structure and Bonding. Solid Materials; Springer-
- Verlag: Berlin, 1988; Vol. 69, p 1.
  (12) Perissinotti, L. L.; Brusa, M. A.; Grela, M. A. Langmuir 2001, 17,

8422. (13) Schwarz, H. A.; Dodson, R. W. J. Phys. Chem. **1984**, 88, 3643.

(13) Schwarz, H. H., Douson, R. W. J. Phys. Chem. 1994, 66
 (14) Hu, C.-M.; Tu, M.-H. J. Fluorine Chem. 1991, 55, 105.

(15) (a) Powell, R. L. J. Fluorine Chem. **2002**, 114, 237. (b) McCulloch,

A. J. Fluorine Chem. 1999, 100, 163. (c) Wallington, T. J.; Schneider, W.

- F.; Worsnop, D. R.; Nielsen, O. J.; Sehested, J.; Debruyn, W.; J.; Shorter, J. A. *Environ. Sci. Technol.* **1994**, *28*, 320A.
- (16) Huyser, E. S. *Free-Radical Chain Reactions*; Wiley-Interscience: New York, 1970; Chapter 3.
- (17) Malone, K.; Weaver, S.; Taylor, D.; Cheng, H.; Sarathy, K. P.; Mills, G. J. Phys. Chem. B 2002, 106, 7422.
- (18) Neta, P.; Huie, R. E.; Ross, A. B. J. Phys. Chem. Ref. Data 1988, 17, 1027.
- (19) Horvath, A. L. *Halogenated Hydrocarbons: Solubility-Miscibility* with Water; Marcel Dekker: New York, 1982; pp 661–710.
- (20) CRC Handbook of Chemistry and Physics, 73rd ed.; Lide, D. R., Ed.; CRC Press: Boca Raton, FL, 1992; pp 6-3, 6-4, 6-8, and 6-9.
- (21) Heller, H. G.; Langan, J. R. J. Chem Soc., Perkin Trans. 2 1981, 341.
- (22) Salinaro, A.; Emeline, A. V.; Zhao, J.; Hidaka, H.; Ryabchuk, V. K.; Serpone, N. *Pure Appl. Chem.* **1999**, *71*, 321.
- (23) (a) Huston, P. L.; Pignatello, J. J. Environ. Sci. Technol. 1996, 30, 3457.
  (b) Mönig, J.; Bahnemann, D.; Asmus, K.-D. Chem.-Biol. Interact. 1983, 45, 15.
- (24) (a) Calza, P.; Minero, C.; Pelizzetti, E. *Environ. Sci. Technol.* **1997**, *31*, 2198. (b) Hilgendorff, M.; Hilgendorff, M.; Bahnemann, D. W. J. Adv. Oxid. Technol. **1996**, *1*, 35.
- (25) (a) Serpone, N.; Terzian, R.; Minero, C.; Pelizzetti, E. In *Photosensitive Metal-Organic Systems*; Kutal, C., Serpone, N., Eds.; Advances in Chemistry Series 238; American Chemical Society: Washington, DC, 1993; p 281. (b) Cunningham, J.; Al-Sayyed, G.; Srijarani, S. In *Aquatic and Surface Photochemistry*; Helz, G. R., Zepp, R. G., Crosby, D. G., Eds.; CRC Press: Boca Raton, FL, 1994; p 317.
- (26) (a) Goto, H.; Hanada, Y.; Ohno, T.; Matsumura, M. J. Catal. 2004, 225, 223. (b) Shiraishi, F.; Nakasako, T.; Hua, Z. J. Phys. Chem. A 2003,
- 107, 11072. (c) Gerischer, H.; Heller, A. J. Phys. Chem. 1991, 95, 5261.
  (27) Ikeda, K.; Sakai, H.; Baba, R.; Hashimoto, K.; Fujishima, A. J. Phys. Chem. B 1997, 101, 2617.

- (28) Mills, G.; Hoffmann, M. R. Environ. Sci. Technol. 1993, 27, 1681.
  (29) Grätzel, M. Heterogeneous Photochemical Electron Transfer; CRC
- Press: Boca Raton, FL, 1988; p 106.
   (30) Schwarz, H. A.; Dodson, R. W. J. Phys. Chem. 1984, 88, 3643.
  - (31) Stanbury, D. M. Adv. Inorg. Chem. **1989**, *33*, 69.
- (32) Akratopolu, K. Ch.; Kordulis, C.; Lycourghiotis, A. J. Chem. Soc., Faraday Trans. 1990, 96, 3437.
- (33) (a) Faffrezic-Renault, N.; Pichat, P.; Foissy, A.; Mercier, R. J. Phys. Chem. **1986**, *90*, 2733. (b) Jansen, M. J. G.; Stein, H. N. J. Colloid Interface Sci. **1986**, *109*, 508.
- (34) (a) Lal, M.; Schönich, C.; Mönig, J; Asmus, K.-D. Int. J. Radiat. Biol. **1988**, 54, 773. (b) Alfassi, Z. B.; Mosseri, S.; Neta, P. J. Phys. Chem. **1987**, 91, 3383.
- (35) Parker, J. E.; Mahood, J. S.; Wilson, R. L.; Wolfenden, B. S. Int. J. Radiat. Biol. 1981, 39, 135.
- (36) Fliount, R.; Makogon, O.; Asmus, K.-D. J. Phys. Chem. A 1997, 101, 3547.
- (37) Cox, B. G. Modern Liquid Phase Kinetics; Oxford University Press: New York, 1994; Chapter 6.
  - (38) Hiroki, A.; LaVerne, J. A. J. Phys. Chem. B 2005, 109, 3364.
- (39) (a) Jenny, B.; Pichat, P. *Langmuir* **1991**, *7*, 947. (b) Boonstra, A. H.; Mutsaers, C. A. H. A. J. Phys. Chem. **1975**, *79*, 1940.
- (40) Schwarz, H. A. J. Phys. Chem. 1992, 96, 8937.
- (41) (a) Auguliaro, V.; Davi, E.; Palmisano, L.; Schiavello, M.; Sclafani,
- A. Appl. Catal. **1990**, 65, 101. (b) Wei, T.-Y.; Wang, Y.-Y.; Wan, C.-C. J. Photochem. Photobiol., A. **1990**, 55, 115.
- (42) Doong, R.; Chang, W. J. Photochem. Photobiol., A 1997, 107, 239.
  (43) Dionysiou, D. D.; Suidan, M. T.; Bekou, E.; Baudin, I.; Laine, J.-
- M. Appl. Catal. B: Environ. 2000, 26, 153.
  - (44) Rincon, A.-G.; Pulgarin, C. *Appl. Catal.*, *B* 2004, *51*, 283.
    (45) Li, X.; Chen, C.; Zhao, J. *Langmuir* 2001, *17*, 4118.